

# Planning & Development Services

1800 Continental Place • Mount Vernon, Washington 98273 office 360-416-1320 • pds@co.skagit.wa.us • www.skagitcounty.net/planning

## **DATA SUMMARY**

Tables and figures below reflect data extracted from Skagit PDS Permit Software Database. This report is broken into three sections for housing units to demonstrate the phases of housing development: Applications Received, Permits Issued, and Permits Finalized. Housing types are abbreviated, as seen below below. It is important to note that figures and tables 1, 2, and 3 below only show the first three quarters for 2019.

Abbreviation	Description
ADU	Accessory Dwelling Unit
MOBL	Manufactured Home
MOBLR	Manufactured Home Replacement
NMFD	New Multi Family Dwelling
NSFD	New Single Family Dwelling

## Section 1. Housing Unit Applications Received



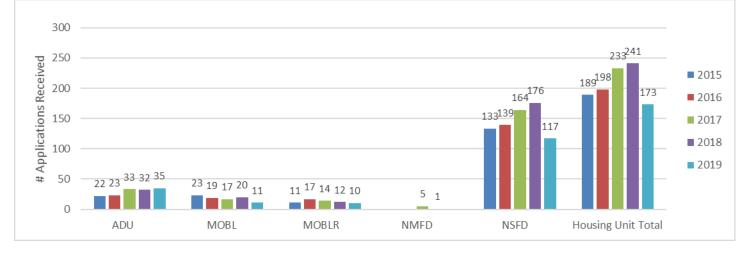
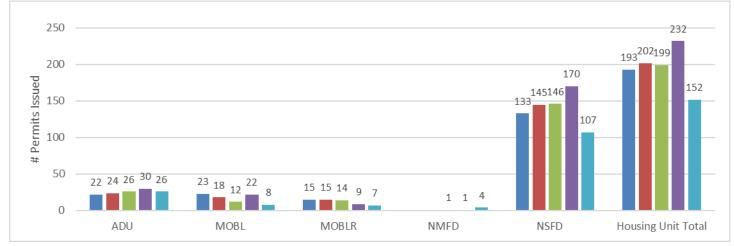


Table 1. Total Project Valuation of Housing Unit Applications Received (2015-September 2019).

Housing Type	2015	2016	2017	2018	2019 (thru 9/30)
ADU	\$1,203,178.26	\$1,585,359.13	\$2,498,559.97	\$2,378,668.54	\$2,976,108.00
NMFD	NA	NA	\$1,942,510.67	\$528,711.57	NA
NSFD	\$33,491,604.87	\$40,637,939.00	\$50,204,099.19	\$52,307,614.02	\$33,155,364.33
Total	\$34,747,855.63	\$42,317,509.41	\$54,645,169.83	\$55,243,588.49	\$36,131,868.17

## Section 2. Housing Unit Permits Issued

Figure 2. 2019 Trend for Housing Unit Permits Issued (2015 – September 2019).



#### Table 2. Total Project Valuation of Housing Unit Permits Issued (2015 – September 2019).

Housing Type	2015	2016	2017	2018	2019 (thru 9/30)
ADU	\$931,085.04	\$1,543,704.24	\$1,845,520.59	\$2,461,365.86	\$2,089,185.41
NMFD	NA	NA	\$119,286.77	\$528,711.57	\$1,823,223.90
NSFD	\$32,832,373.04	\$39,627,736.04	\$44,535,801.47	\$48,905,032.68	\$31,653,215.68
Total	\$33,763,458.08	\$41,171,440.28	\$46,500,608.83	\$51,895,110.11	\$35,565,624.99

## Section 3. Housing Unit Permits Finalized

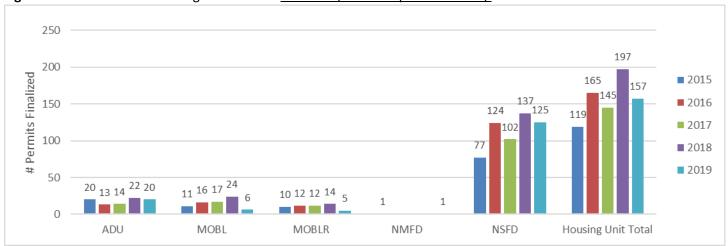
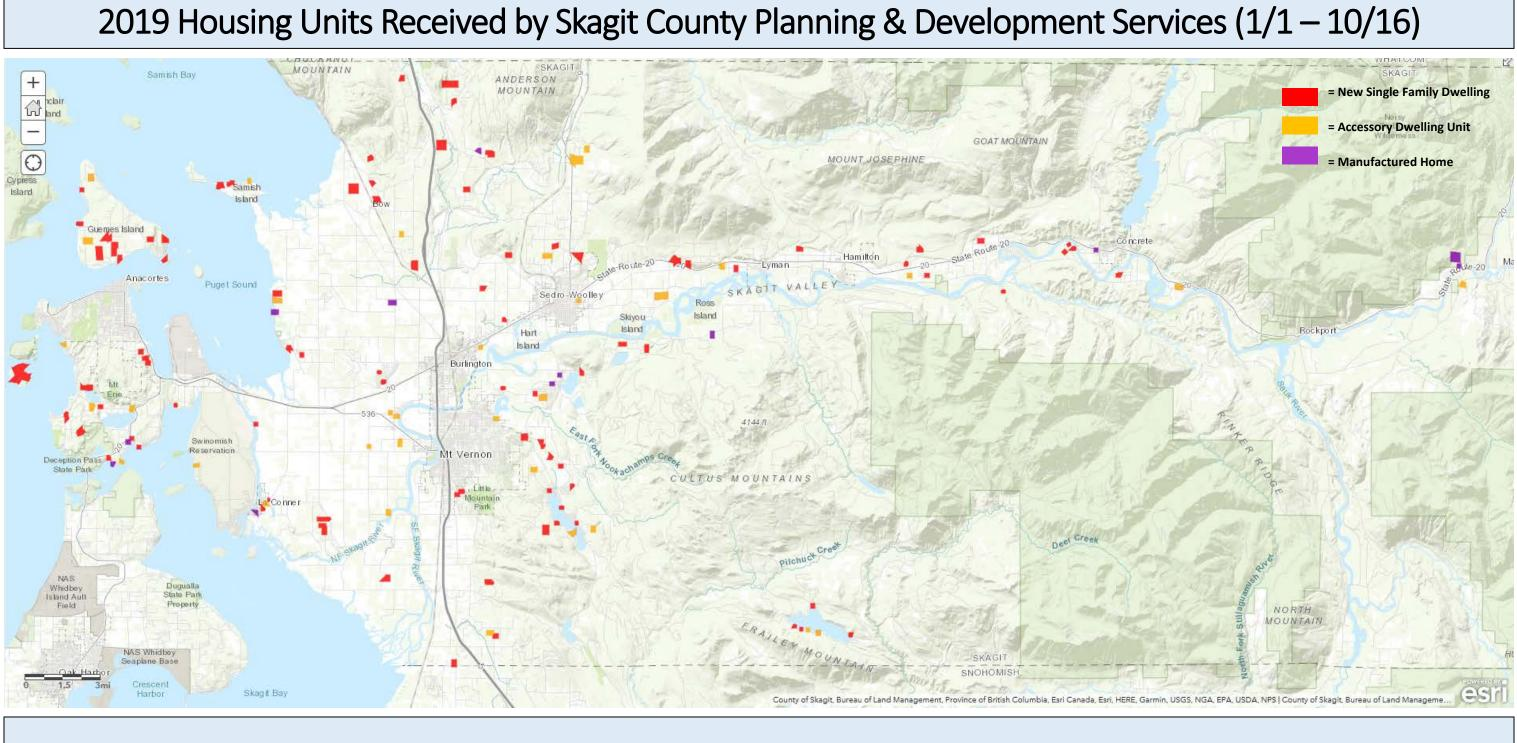
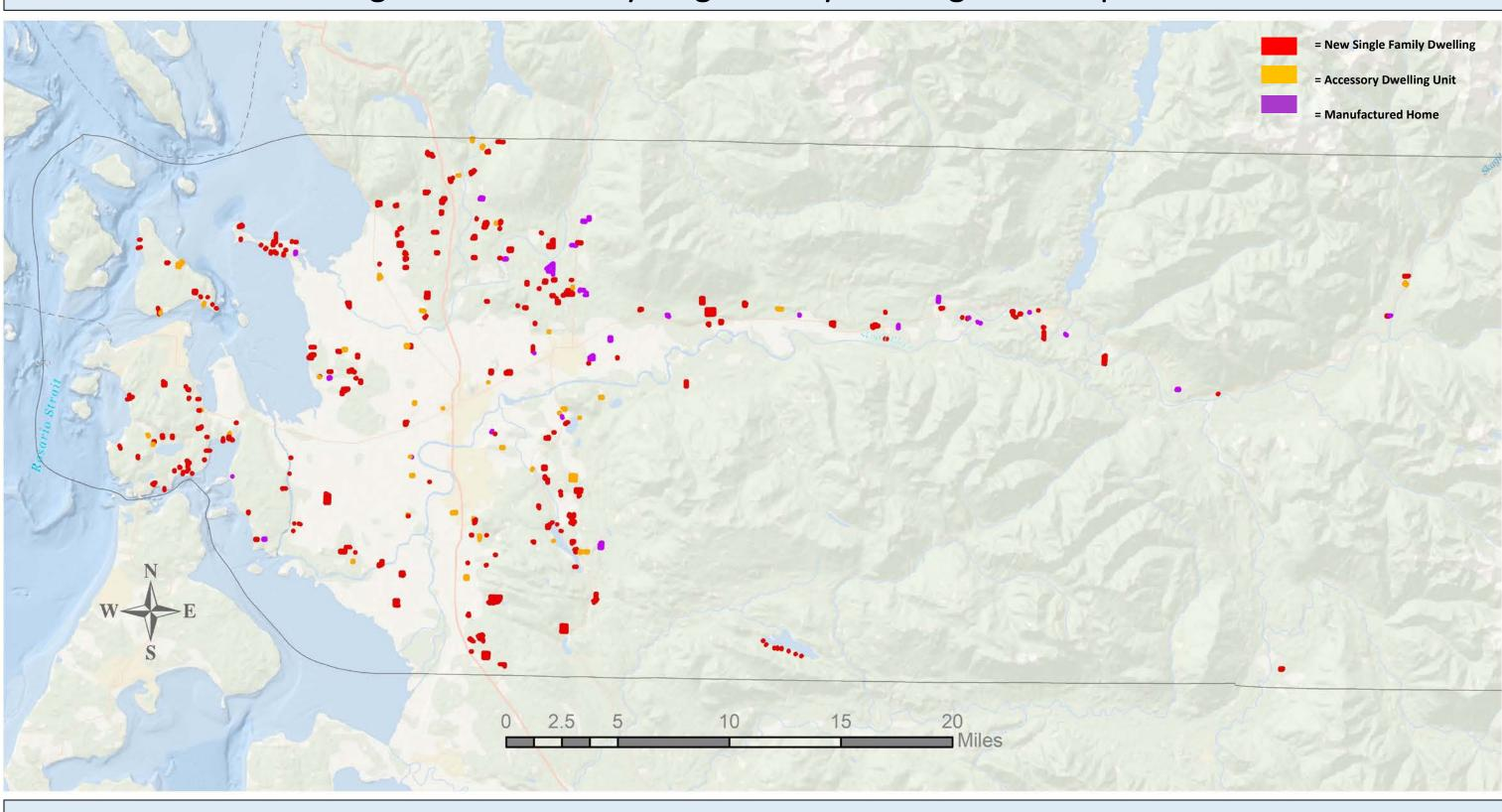


Figure 3. 2019 Trend for Housing Unit Permits Finalized (2015 – September 2019).

### Table 3. Total Project Valuation of Housing Unit Permits Finalized (2015 – September 2019).

Housing Type	2015	2016	2017	2018	2019 (thru 9/30)
ADU	\$598,148.39	\$807,247.74	\$1,270,937.48	\$1,354,177.41	\$1,040,855.02
NMFD	\$207,419.28	NA	NA	NA	\$119,286.77
NSFD	\$18,072,178.42	\$31,535,107.53	\$28,726,253.29	\$39,177,906.13	\$36,940,764.00
Total	\$18,877,746.09	\$32,342,355.27	\$29,997,190.77	\$40,532,083.54	\$38,100,905.79





# 2018 Housing Units Received by Skagit County Planning & Development Services